Graphs of Other Trig Functions



Preliminaries and Objectives

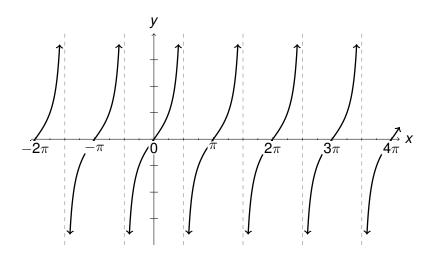
Preliminaries:

Values of sin x and cos x from unit circle

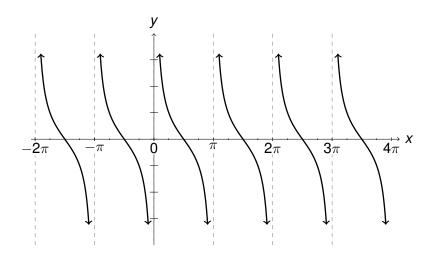
Objectives:

• Draw an accurate graph of $y = \tan x$, $y = \cot x$, $y = \sec x$ and $y = \csc x$ over several periods.

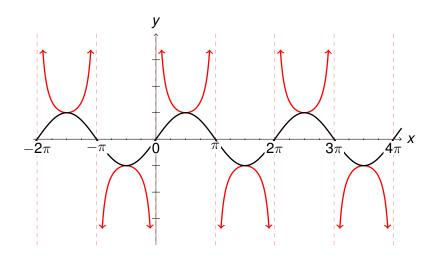
How to graph $y = \tan x$



How to graph $y = \cot x$



How to graph $y = \csc x$



How to graph $y = \sec x$

